

CLUSTER V PROPOSED BOUNDARY CHANGES

RECOMMENDATION:

ASSIGN TO: Forestdale Elementary School ASSIGN FROM: Springfield Estates Elementary

The Springfield Crossing Apartments

PHASING: Attendance area adjustment phased in by grade:

Grades K-5 (2008-09) Grades K-6 (2009-10)

RATIONALE: To reduce overcrowding at Springfield Estates Elementary

School by utilizing space available at Forestdale

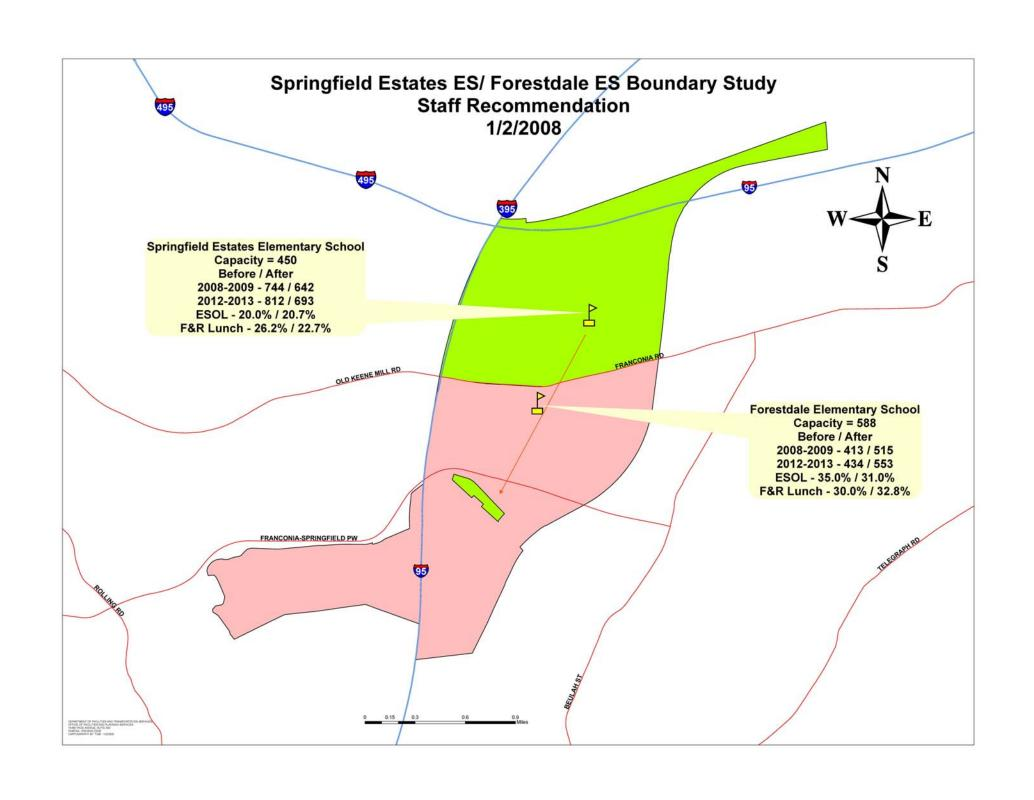
Elementary School.

MEMBERSHIP: With the above attendance area changes membership at

Forestdale Elementary School will be 515 in 2008-09, increasing to 553 in 2012-13, with a capacity of 588.

Membership at Springfield Estates Elementary School will be 642 in 2008-09, increasing to 693 in 2012-13, with a

capacity of 450.



SCHOOL NAME & NO. SPRINGFIELD ESTATES ELEMENTARY SCHOOL	ACTUAL MEMBERSHIP	PROJECTED MEMBERSHIP				
1163	2007-08	2008-09	2009-10	2010-11	2011-12	2012-13
MEMBERSHIP WITHOUT BOUNDARY REVISIONS:	454	483	492	511	522	534
SPECIAL PROGRAMS MEMBERSHIP:	228	261	274	277	277	278
TOTAL MEMBERSHIP W/O BOUNDARY REVISION:	682	744	766	788	799	812
BOUNDARY REVISIONS				IMPACTS		
To Forestdale Elementary School: Springfield Crossing		-102	-119	-119	-119	-119
Apartments						
MEMBERSHIP WITH BOUNDARY REVISIONS:	454	381	373	392	403	415
SPECIAL PROGRAMS MEMBERSHIP:	228	261	274	277	277	278
TOTAL MEMBERSHIP WITH REVISIONS:	682	642	647	669	680	693
CAPACITY:	450	450	450	450	450	450

PHASE-IN BY GRADE: Grades K-5 (2008-09) Grades K-6 (2009-10)

SCHOOL NAME & NO. FORESTDALE ELEMENTARY SCHOOL	ACTUAL MEMBERSHIP			ROJECTE EMBERSH		
1165	2007-08	2008-09	2009-10	2010-11	2011-12	2012-13
MEMBERSHIP WITHOUT BOUNDARY REVISIONS:	369	371	356	372	378	389
SPECIAL PROGRAMS MEMBERSHIP:	40	42	42	44	44	45
TOTAL MEMBERSHIP W/O BOUNDARY REVISION:	409	413	398	416	422	434
BOUNDARY REVISIONS				IMPACTS		
From Springfield Estates Elementary School: Springfield Crossing		+102	+119	+119	+119	+119
Apartments						
MEMBERSHIP WITH BOUNDARY REVISIONS:	369	473	475	491	497	508
SPECIAL PROGRAMS MEMBERSHIP:	40	42	42	44	44	45
TOTAL MEMBERSHIP WITH REVISIONS:	409	515	517	535	541	553
CAPACITY:	588	588	588	588	588	588

PHASE-IN BY GRADE: Grades K-5 (2008-09) Grades K-6 (2009-10)

APPENDIX B

CLUSTER II, VII AND VIII PROPOSED BOUNDARY CHANGES

RECOMMENDATION:

ASSIGN TO: South Lakes High School ASSIGN FROM: Oakton High School

The Fox Mill Elementary School attendance area including Monterey, Fox Mill Estates, The Courts of Fox Mill, Sasscers Hill

and Bradley acres (part).

ASSIGN TO: South Lakes High School
ASSIGN FROM: Westfield High School

A portion of the Floris Elementary School attendance area east of Centreville Road and north of West Ox Road including: Meadow Hall, Monroe Chase, Monroe Manor, Oak Mill, Rocky Knoll, Sycamore Lakes, Sycamore Ridge and Cockerill Place.

ASSIGN TO: South Lakes High School
ASSIGN FROM: Madison High School

The Madison attendance area "island" north of the Dulles Airport Access Road including areas such as Little Run Farm, Barons Brook, Douglas Woods, Hunters Knoll, Colvin Run Estates,

Browns Mill Forest, Westford, Wright Property, Robinson Division, Deercrest Meadow, Victoria Farms, Richland Hunt, Hunters View, Rolling Heights, Brittain Subdivision, Whispering Pines, Bachman Property, Equestrian Park, Lester Cooper Subdivision and C.R.

Ball Subdivision.

ASSIGN TO: Oakton High School ASSIGN FROM: Chantilly High School

A portion of the Navy Elementary School attendance area east of the Fairfax County Parkway including: Camberly East and West, Century Oaks, Fair Oaks Estate, Fair Oaks Glen, Fair Woods, Fair Oaks Hunt, Murray Farms, Navy Park, Oakton Chase, Orchard Green, Ox Meadow, Rogers property, Thompson Road property,

and Thompson's Crest.

PHASING: Attendance area adjustments phased in by grade:

Grades 9 (2008-09), Grades 9-10 (2009-10) Grades 9-11 (2010-11), Grades 9-12 (2011-12)

RATIONALE: To address programmatic issues associated with low enrollment

at South Lakes High School and high enrollments at Chantilly and Westfield High Schools. The adjustments also provide some relief

from overcrowding at Chantilly and Madison High Schools.

Additionally the adjustment will bring Chantilly's enrollment closer to its permanent building capacity without modular classrooms.

MEMBERSHIP:

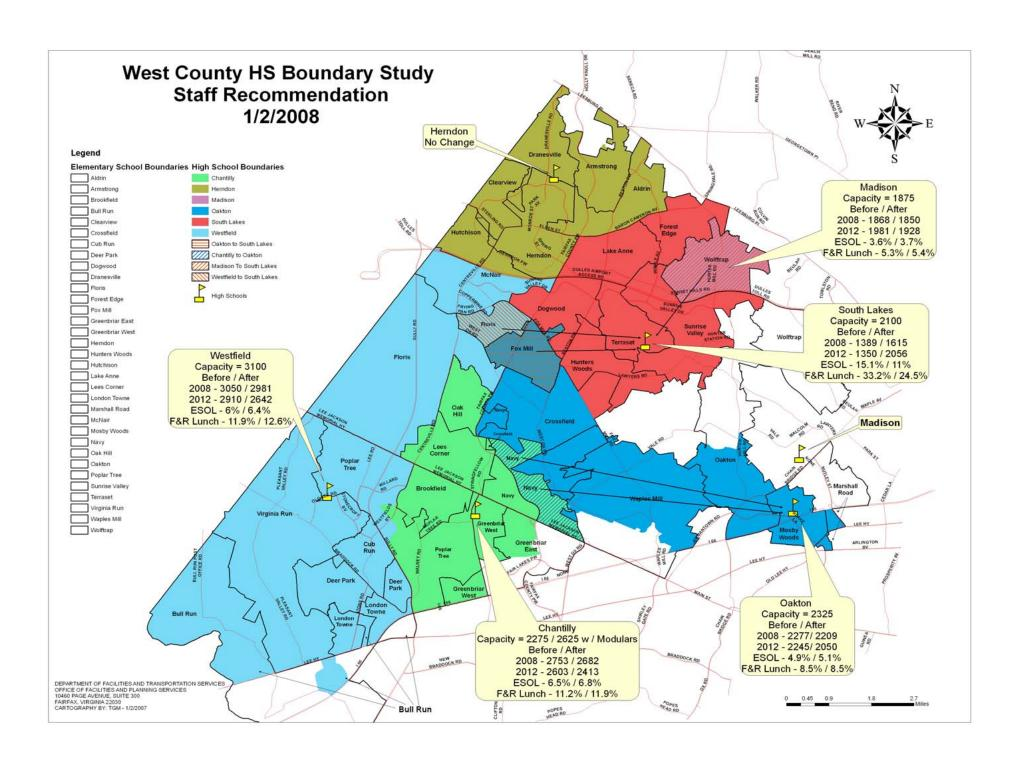
With the recommended attendance area changes, membership at South Lakes High School will be 1,615 in 2008-09, increasing to 2,056 in 2012-13 with a capacity of 2,100.

Membership at Oakton High School will be 2,209 in 2008-09 decreasing to 2,050 in 2012-13 with a capacity of 2,325.

Membership at Westfield High School will be 2,981 in 2008-09, declining to 2,642 in 2012-13 with a capacity of 3,100.

Membership at Madison High School will be 1,850 in 2008-09, increasing to 1,928 in 2012-13 with a capacity of 1,875.

Membership at Chantilly High School will be 2,682 in 2008-09 decreasing to 2,413 in 2012-13. Capacity at Chantilly High is 2,625 including the 14 classroom modular addition or 2,275 in the permanent building (excluding the modular addition).



SCHOOL NAME & NO. SOUTH LAKES HIGH SCHOOL						
3320	2007-08	2008-09	2009-10	2010-11	2011-12	2012-13
MEMBERSHIP WITHOUT BOUNDARY REVISIONS:	1222	1184	1170	1188	1153	1124
SPECIAL PROGRAMS MEMBERSHIP:	205	205	210	216	221	226
TOTAL MEMBERSHIP W/O BOUNDARY REVISION:	1427	1389	1380	1404	1374	1350
BOUNDARY REVISIONS				IMPACTS		
From Oakton High School: The Fox Mill Elementary School		+139	+243	+343	+430	+385
attendance area						
From Madison High School: The Madison "Island" area		+18	+29	+45	+58	+53
From Westfield High School: Part of the Floris Elementary School		+69	+144	+215	+256	+268
attendance area east of Centreville Road and north of West Ox Road						
MEMBERSHIP WITH BOUNDARY REVISIONS:	1222	1410	1586	1791	1897	1830
SPECIAL PROGRAMS MEMBERSHIP:	205	205	210	216	221	226
TOTAL MEMBERSHIP WITH REVISIONS:	1427	1615	1796	2007	2118	2056
CAPACITY: 2100 after renovation completed	2150	2100	2100	2100	2100	2100

PHASE-IN BY GRADE: Grade 9 (2008-09)

SCHOOL NAME & NO. OAKTON HIGH SCHOOL	ACTUAL MEMBERSHIP			ROJECTE EMBERSH		
3050	2007-08	2008-09	2009-10	2010-11	2011-12	2012-13
MEMBERSHIP WITHOUT BOUNDARY REVISIONS:	2147	2089	2087	2032	2032	2032
SPECIAL PROGRAMS MEMBERSHIP:	190	188	194	199	207	213
TOTAL MEMBERSHIP W/O BOUNDARY REVISION:	2337	2277	2281	2231	2239	2245
BOUNDARY REVISIONS				IMPACTS		
To South Lakes High School: The Fox Mill Elementary School		-139	-243	-343	-430	-385
attendance area including: Fox Mill Estates, Monterey,						
The Courts of Fox Mill, Sasscers Hill, Bradley Acres (part)						
From Chantilly High School: The Navy Elementary School		+71	+130	+170	+201	+190
attendance area east of the Fairfax County Parkway, including:						
Camberly East & West, Century Oak, Fair Oaks Estates, Fair Oaks						
Glen, Fair Woods, Fair Oaks Hunt, Murray Farms, Navy Park,						
Oakton Chase, Orchard Glen, Ox Meadow, Rogers Property,						
Thompson Road Property and Thompson Crest						
MEMBERSHIP WITH BOUNDARY REVISIONS:	2147	2021	1974	1859	1803	1837
SPECIAL PROGRAMS MEMBERSHIP:	190	188	194	199	207	213
TOTAL MEMBERSHIP WITH REVISIONS:	2337	2209	2168	2058	2010	2050
CAPACITY:	2325	2325	2325	2325	2325	2325

PHASE-IN BY GRADE: Grade 9 (2008-09)

SCHOOL NAME & NO. WESTFIELD HIGH SCHOOL	ACTUAL MEMBERSHIP	PROJECTED MEMBERSHIP				
2240	2007-08	2008-09	2009-10	2010-11	2011-12	2012-13
MEMBERSHIP WITHOUT BOUNDARY REVISIONS:	2930	2812	2739	2718	2699	2643
SPECIAL PROGRAMS MEMBERSHIP:	243	238	244	253	260	267
TOTAL MEMBERSHIP W/O BOUNDARY REVISION:	3173	3050	2983	2971	2959	2910
BOUNDARY REVISIONS				IMPACTS		
To South Lakes High School: A portion of the Floris Elementary		-69	-144	-215	-256	-268
School attendance area east of Centreville Road and north of West Ox						
Road, including: Meadow Hall, Monroe Chase, Monroe Manor,						
Oakmill, Rocky Knoll, Sycamore Lakes, Sycamore Ridge and						
Cockerill Place						
MEMBERSHIP WITH BOUNDARY REVISIONS:	2930	2743	2595	2503	2443	2375
SPECIAL PROGRAMS MEMBERSHIP:	243	238	244	253	260	267
TOTAL MEMBERSHIP WITH REVISIONS:	3173	2981	2839	2756	2703	2642
CAPACITY:	3100	3100	3100	3100	3100	3100

PHASE-IN BY GRADE: Grade 9 (2008-09)

SCHOOL NAME & NO. MADISON HIGH SCHOOL	ACTUAL MEMBERSHIP			ROJECTE EMBERSH		
3060	2007-08	2008-09	2009-10	2010-11	2011-12	2012-13
MEMBERSHIP WITHOUT BOUNDARY REVISIONS:	1762	1746	1745	1818	1837	1842
SPECIAL PROGRAMS MEMBERSHIP:	123	122	126	130	134	139
TOTAL MEMBERSHIP W/O BOUNDARY REVISION:	1885	1868	1871	1948	1971	1981
BOUNDARY REVISIONS				IMPACTS		
To South Lakes High School: The Madison "Island" area including:		-18	-29	-45	-58	-53
Little Run Farm, Barons Brook, Douglas Woods, Hunters Knoll,						
Colvin Run Estates, Browns Mill Forest, Westford, Wright Property,				L	L	
Robinson Division, Deercrest Meadow, Victoria Farms, Richland						
Hunt, Hunters View, Rolling Heights, Brittain Subdivision,						
Whispering Pines, Bachman Property, Equestrian Park, Lester						
Cooper Subdivision and C. R. Ball Subdivision						
MEMBERSHIP WITH BOUNDARY REVISIONS:	1762	1728	1716	1773	1779	1789
SPECIAL PROGRAMS MEMBERSHIP:	123	122	126	130	134	139
TOTAL MEMBERSHIP WITH REVISIONS:	1885	1850	1842	1903	1913	1928
CAPACITY:	1875	1875	1875	1875	1875	1875

PHASE-IN BY GRADE: Grade 9 (2008-09)

SCHOOL NAME & NO. CHANTILLY HIGH SCHOOL	ACTUAL MEMBERSHIP	PROJECTED MEMBERSHIP				
2250	2007-08	2008-09	2009-10	2010-11	2011-12	2012-13
MEMBERSHIP WITHOUT BOUNDARY REVISIONS:	2593	2546	2445	2373	2377	2373
SPECIAL PROGRAMS MEMBERSHIP:	208	207	212	218	224	230
TOTAL MEMBERSHIP W/O BOUNDARY REVISION:	2801	2753	2657	2591	2601	2603
BOUNDARY REVISIONS				IMPACTS		
To Oakton High School: The portion of the Navy Elementary School		-71	-130	-170	-201	-190
attendance area east of the Fairfax County Parkway, including:						
Camberly East & West, Century Oak, Fair Oaks Estates, Fair						
Oaks Glen, Fair Woods, Fair Oaks Hunt, Murray Farms, Navy Park,						
Oakton Chase, Orchard Glen, Ox Meadow, Rogers Property,						
Thompson Road Property and Thompson Crest						
MEMBERSHIP WITH BOUNDARY REVISIONS:	2593	2475	2315	2203	2176	2183
SPECIAL PROGRAMS MEMBERSHIP:	208	207	212	218	224	230
TOTAL MEMBERSHIP WITH REVISIONS:	2801	2682	2527	2421	2400	2413
CAPACITY: 2275/2625 with modular	2625	2625	2625	2625	2625	2625

PHASE-IN BY GRADE: Grade 9 (2008-09)

CLUSTER II AND VIII PROPOSED BOUNDARY CHANGES

RECOMMENDATION:

ASSIGN TO: Hughes Middle School ASSIGN FROM: Thoreau Middle School

The Thoreau Middle School attendance area "island" north of the Dulles Airport Access Road including areas such as Little Run Farm, Barons Brook, Douglas Woods, Hunters Knoll, Colvin Run Estates, Browns Mill Forest, Westford, Wright Property, Robinson Division, Deercrest Meadow, Victoria Farms, Richland Hunt, Hunters View, Rolling Heights, Brittain subdivision, Whispering Pines, Bachman property, Equestrian Park, Lester Cooper subdivision and

C.R. Ball subdivision.

PHASING: Attendance area adjustment phased in by grade:

Grade 7(2008-09) Grades 7-8 (2009-10)

RATIONALE: To reduce overcrowding at Thoreau Middle School and

correspond with recommended high school adjustments. The change will also significantly reduce the time and

distance students are transported to school.

MEMBERSHIP: With the above attendance area change, membership at

Hughes Middle School will be 921 in 2008-09, decreasing

to 857 in 2012-13 with a capacity of 975.

Membership at Thoreau Middle School will be 795 in 2008-09, increasing to 819 in 2012-13, with a capacity of 725.

CLUSTER II AND VIII PROPOSED BOUNDARY CHANGES

RECOMMENDATION:

ASSIGN TO: Sunrise Valley Elementary School ASSIGN FROM: **Wolftrap Elementary School**

> The Wolftrap Elementary School attendance area "island" north of the Dulles Airport Access Road including areas such as Little Run Farm, Barons Brook, Douglas Woods, Hunters Knoll, Colvin Run Estates, Browns Mill Forest, Westford, Wright property, Robinson Division, Deercrest Meadow, Victoria Farms, Richland Hunt, Hunters View, Rolling Heights, Brittain Subdivision, Whispering Pines. Bachman property, Equestrian Park, Lester Cooper

subdivision and C.R. Ball subdivision.

PHASING: Attendance area adjustment phased in by grade:

> Grades K-5 (2008-09) Grades K-6 (2009-10)

Correspond with recommended changes at the high and RATIONALE:

middle school levels. This change will also significantly reduce the time and distance students are transported to

school.

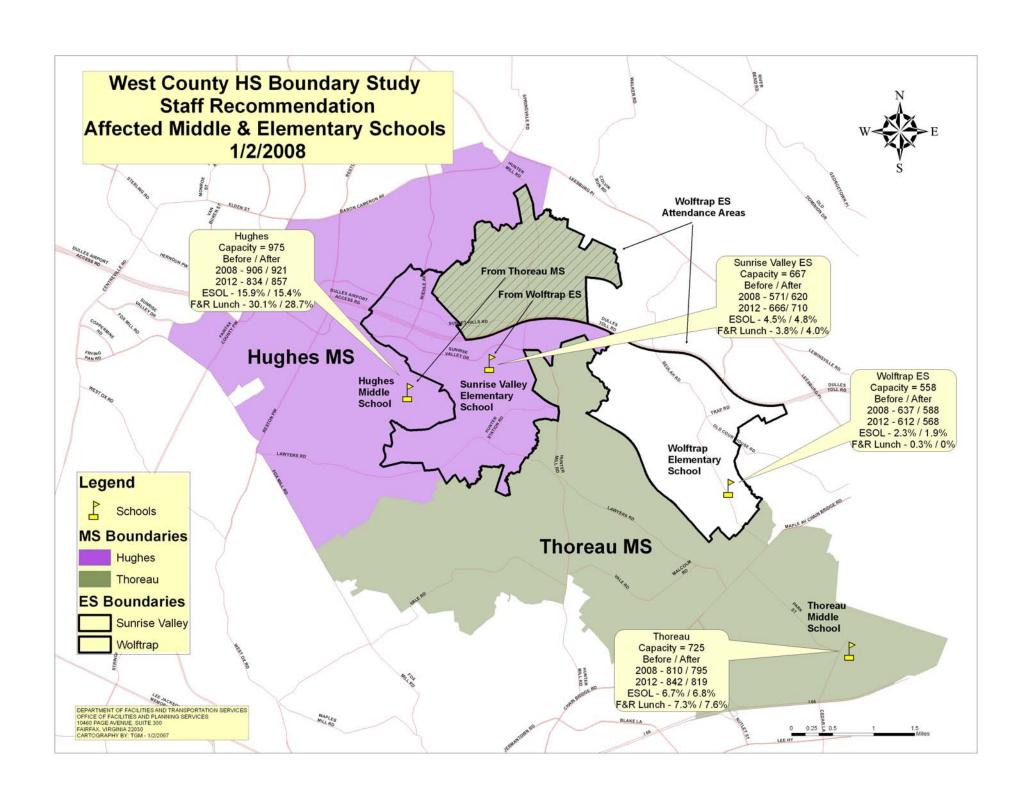
MEMBERSHIP: With the above attendance area changes, membership at

Sunrise Valley Elementary School will be 620 in 2008-09,

increasing to 710 in 2012-13, with a capacity of 667.

Membership at Wolftrap Elementary School will be 588 in 2008-09, decreasing to 568 in 2012, with a capacity of

558.



SCHOOL NAME & NO. HUGHES MIDDLE SCHOOL						
3321	2007-08	2008-09	2009-10	2010-11	2011-12	2012-13
MEMBERSHIP WITHOUT BOUNDARY REVISIONS:	551	595	585	517	481	512
SPECIAL PROGRAMS MEMBERSHIP:	298	311	314	316	319	322
TOTAL MEMBERSHIP W/O BOUNDARY REVISION:	849	906	899	833	800	834
BOUNDARY REVISIONS				IMPACTS		
From Thoreau Middle School: The Thoreau attendance area		+15	+27	+23	+24	+23
"Island"						
MEMBERSHIP WITH BOUNDARY REVISIONS:	551	610	612	540	505	535
SPECIAL PROGRAMS MEMBERSHIP:	298	311	314	316	319	322
TOTAL MEMBERSHIP WITH REVISIONS:	849	921	926	856	824	857
CAPACITY:	975	975	975	975	975	975

PHASE-IN BY GRADE: Grade 7 (2008-09)

Grades 7-8 (2009-10)

SCHOOL NAME & NO. THOREAU MIDDLE SCHOOL	ACTUAL MEMBERSHIP	PROJECTED MEMBERSHIP				
3061	2007-08	2008-09	2009-10	2010-11	2011-12	2012-13
MEMBERSHIP WITHOUT BOUNDARY REVISIONS:	689	721	746	720	709	741
SPECIAL PROGRAMS MEMBERSHIP:	89	89	91	95	99	101
TOTAL MEMBERSHIP W/O BOUNDARY REVISION:	778	810	837	815	808	842
BOUNDARY REVISIONS				IMPACTS		
To Hughes Middle School: The Thoreau attendance area		-15	-27	-23	-24	-23
"Island" including: Little Run Farm, Barons Brook, Douglas Woods,						
Hunters Knoll, Colvin Run Estates, Browns Mill Forest, Westford,						
Wright Property, Robinson Division, Deercrest Meadow, Victoria Farms,						
Richland Hunt, Hunters View, Rolling Heights, Brittain Subdivision,						
Whispering Pines, Bachman Property, Equestrian Park, Lester						
Cooper Subdivision and C. R. Ball Subdivision						
MEMBERSHIP WITH BOUNDARY REVISIONS:	689	706	719	697	685	718
SPECIAL PROGRAMS MEMBERSHIP:	89	89	91	95	99	101
TOTAL MEMBERSHIP WITH REVISIONS:	778	795	810	792	784	819
CAPACITY:	725	725	725	725	725	725

PHASE-IN BY GRADE: Grade 7 (2008-09)

Grades 7-8 (2009-10)

SCHOOL NAME & NO. SUNRISE VALLEY ELEMENTARY SCHOOL	ACTUAL MEMBERSHIP			ROJECTE EMBERSH		
3325	2007-08	2008-09	2009-10	2010-11	2011-12	2012-13
MEMBERSHIP WITHOUT BOUNDARY REVISIONS:	331	335	342	370	386	402
SPECIAL PROGRAMS MEMBERSHIP:	218	236	244	262	263	264
TOTAL MEMBERSHIP W/O BOUNDARY REVISION:	549	571	586	632	649	666
BOUNDARY REVISIONS				IMPACTS		
From Wolftrap Elementary School: The Wolftrap attendance area		+49	+56	+52	+47	+44
"Island"						
MEMBERSHIP WITH BOUNDARY REVISIONS:	331	384	398	422	433	446
SPECIAL PROGRAMS MEMBERSHIP:	218	236	244	262	263	264
TOTAL MEMBERSHIP WITH REVISIONS:	549	620	642	684	696	710
CAPACITY:	667	667	667	667	667	667

PHASE-IN BY GRADE: Grades K-5 (2008-09) Grades K-6 (2009-10)

SCHOOL NAME & NO. WOLFTRAP ELEMENTARY SCHOOL	ACTUAL MEMBERSHIP			ROJECTE EMBERSH		
3042	2007-08	2008-09	2009-10	2010-11	2011-12	2012-13
MEMBERSHIP WITHOUT BOUNDARY REVISIONS:	530	542	554	547	527	523
SPECIAL PROGRAMS MEMBERSHIP:	108	95	90	86	88	89
TOTAL MEMBERSHIP W/O BOUNDARY REVISION:	638	637	644	633	615	612
BOUNDARY REVISIONS				IMPACTS		
To Sunrise Valley Elementary School: The Wolftrap attendance area		-49	-56	-52	-47	-44
"Island" including: Little Run Farm, Barons Brook, Douglas Woods,						
Hunters Knoll, Colvin Run Estates, Browns Mill Forest, Westford,						
Wright Property, Robinson Division, Deercrest Meadow, Victoria Farms,						
Richland Hunt, Hunters View, Rolling Heights, Brittain Subdivision,						
Whispering Pines, Bachman Property, Equestrian Park, Lester						
Cooper Subdivision and C. R. Ball Subdivision						
MEMBERSHIP WITH BOUNDARY REVISIONS:	530	493	498	495	480	479
SPECIAL PROGRAMS MEMBERSHIP:	108	95	90	86	88	89
TOTAL MEMBERSHIP WITH REVISIONS:	638	588	588	581	568	568
CAPACITY:	558	558	558	558	558	558

PHASE-IN BY GRADE: Grades K-5 (2008-09)

Grades K-6 (2009-10)